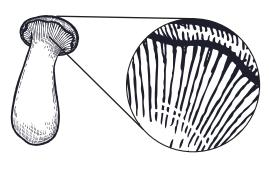
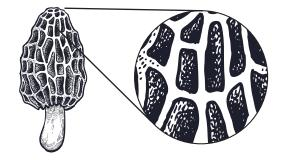
BIODIVERSITY: Investigating the soil food web

Scientific drawing in focus


When scientists want to add detail to a scientific drawing subject, they create a separate labelled illustration. This illustration magnifies the subject so that you can see it close-up and identify the key features. Scientists use two lines that lead from the magnified drawing to show where on the subject this detail is found.

Examples:





Draw something that you noticed during your investigation. In the circle, include more detail and use lines to indicate where this extra detail is found on your drawing:



What did you draw?

How do you think this fits into the soil food web?_____





